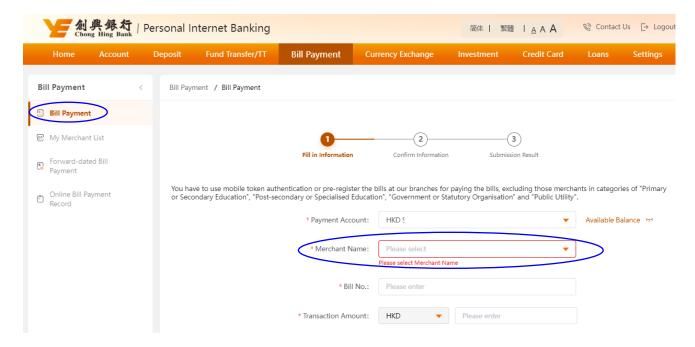


## How to Pay Tax via Chong Hing Internet Banking

## Logon Chong Hing Internet Banking → Select "Bill Payment"

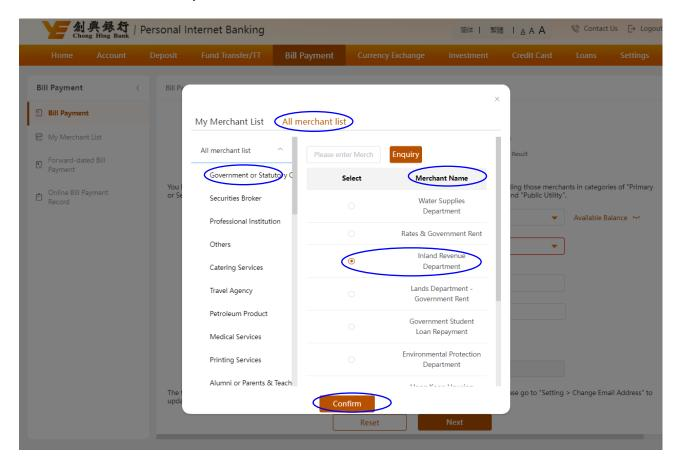


Step 1: Select "Bill Payment" → Select "Merchant Name"



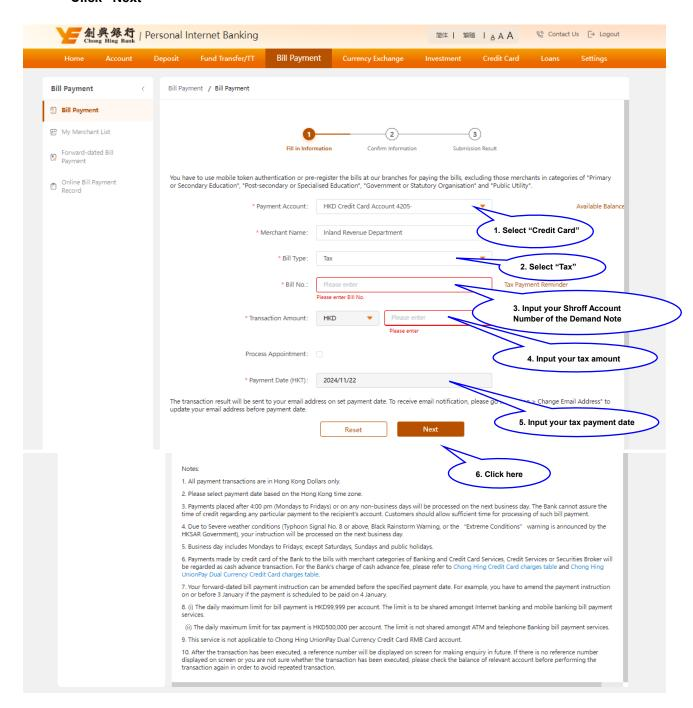


Step 2: Select "All merchant list" in "Merchant Name" → "Government or Statutory Organisation" → "Inland Revenue Department" → Click "Confirm"



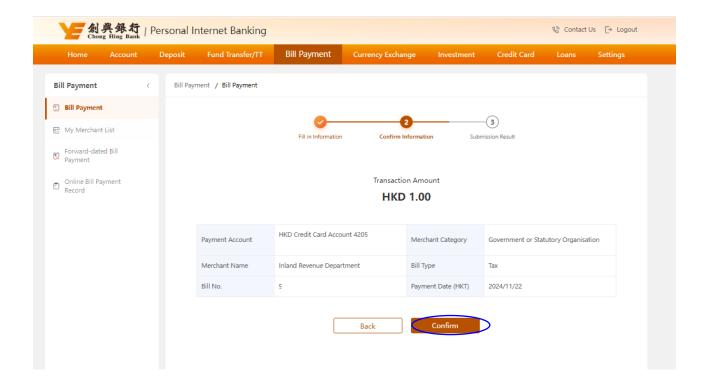


Step 3: 1. Select "Credit Card Account" in "Payment Account" ⇒ 2. Select "Tax " in "Bill Type" ⇒ 3. Input your Shroff Account Number of the Demand Note in "Bill No." ⇒ 4. Input your tax amount in "Transaction Amount" ⇒ 5. Input your tax payment date in "Payment Date" ⇒ 6. Click "Next"





Step 4: Click "Confirm" after checking the information



Step 5: Your transaction is completed